
# NTERNATIONAL

# LELLA BOUTIQUE

I'm sc glad i live in a world where there are Octobers. -L.M. Montgomery

18" Block



# HARVEST ROAD

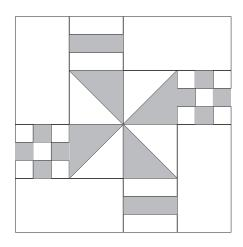
My heart has always belonged to the mountains. There is serenity in a mountainside color palette... smoky shades of sage and sky mixed with the warmth of firewood. Even the flowers are restful, rustic, with a hint of sophistication. This collection is a memento of bygone bonfires, wooded hikes, and cozy plaid blankets.



Learn More

# HARVEST ROAD Lella Boutique

# 18" Finished Block



## **Fabric Requirements**

4 - white rectangles 2" x 5"

10 – white squares 2" x 2"

2 – print squares 5½" x 5½"

8 - print squares 2" x 2"

2 - print rectangles 2" x 5"

4 – background rectangles 5" x 91/2"

2 – background squares 5½" x 5½"

### **Assemble Units**

Make HSTs with the  $5\frac{1}{2}$ " squares, trim to 5".

Stitch the 2 white rectangles 2" x 5" and 1 print rectangle 2" x 5" into a rail fence units. Make 2.

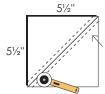
Stitch the 5 white squares 2" x 2" and 4 print squares 2" x 2" into a

nine-patches. Make 2.

# **Assemble Half Square Triangles - HSTs**



Using a mechanical pencil draw a diagonal line on the wrong side of the 5½" background squares. Align 1 dark and 1 light square right sides together.

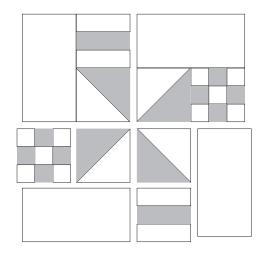


Stitch a scant 1/4" on opposite sides of marked line. Cut on marked line. Trim unit to measure **5" with seams**. Press seams open. Yields 2 HSTs.



Make 4 HSTs. Press seams open.

### **Assemble Block**



Make 2

Block should measure 18½" x 18½" with seams.



MODAFABRICS.COM