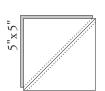
moda MEASUREMENTS

What can I do with a 5" square?





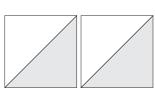
Draw a diagonal line on the wrong side.



Sew ¼" on each side of the line.



Cut apart on the diagonal line.



Press open to make 2 half square triangles. 41/2"x 41/2" with seams

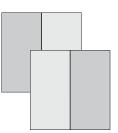




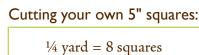
Place 2–5"x 5" right side together



Stitch a scant 1/4' seam on outside edges Cut in half



Press open to make 2 "pieced" charms 4½"x5" with seams



1 fat quarter = 12 squares

 $\frac{1}{2}$ yard = 24 squares


 $\frac{3}{4}$ yard = 40 squares

1 yard = 56 squares

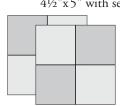




Place 2 "pieced" charms right side together (nest seams)



Stitch a scant 1/4" seam on outside edges Cut in half



Press open to make 2–4 patch blocks 41/2"x 41/2" with seams

Easy corner triangles





 $4\frac{1}{2}$ "x $2\frac{1}{2}$



2"x 4" finished

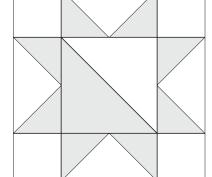








 $2\frac{1}{2}$ "x $4\frac{1}{2}$ " with seams.



Use a scrap saver ruler.







2½" with seams 2" finished

BLOCK IDEAS

